

Vishay Telefunken

BIPMIC[®] – Cascadable Silicon Bipolar Amplifier

Electrostatic sensitive device. Observe precautions for handling.



Applications

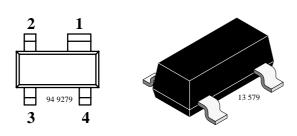
General purpose 50 Ω gain block for narrow and broad band IF and RF amplifiers in commercial and industrial applications. The 50 Ω level allows directly to cascade

this amplifier with minimal external circuitry, thus providing a simple, cost effective way to achieve low level amplification.

Features

- Broadband amplification
- Low operating voltage (6 V)
- 50 Ω cascadable gain block
- High gain (17.5 dB @900 MHz)

- Low noise figure (3.3 db @900 Mhz)
- Low cost surface mount plastic package
- Few external components



S858TA3 Marking: TA3 Plastic case (SOT 143) 1 = RF-output, 2 = Ground, 3 = RF-input, 4 = Ground

Storage temperature range

Absolute Maximum Ratings									
$T_{amb} = 25^{\circ}C$, unless otherwise specified									
Parameter	Test Conditions	Symbol	Value	Unit					
Device current		I _{bias}	35	mA					
RF input power		P _{in}	20	dBm					
Total power dissipation	T _{amb} ≤ 60 °C	P _{tot}	200	mW					
Junction temperature		Ti	150	°C					

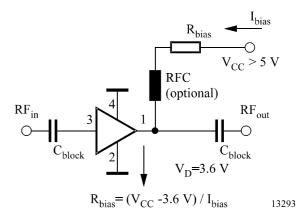
Maximum Thermal Resistance

 $T_{amb} = 25^{\circ}C$, unless otherwise specified

Parameter	Test Conditions	Symbol	Value	Unit
Junction ambient	on glass fibre printed board (25 x 20 x 1.5) mm ³ plated with 35μ m Cu	R _{thJA}	450	K/W

-65 to +150

°C



Typical biasing configuration

T_{sta}

S858TA3

Vishay Telefunken

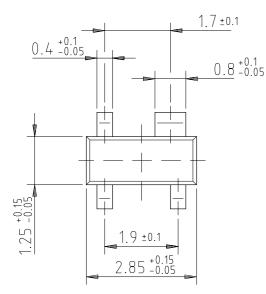


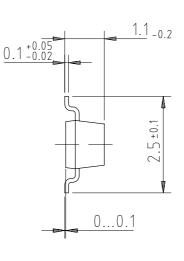
Electrical AC Characteristics

 I_{bias} = 29 mA, f = 900 MHz , Z_0 = 50 $\Omega,\,T_{amb}$ = 25 $^\circ C,\,unless$ otherwise specified

Parameter	Test Conditions	Symbol	Min	Тур	Max	Unit
Power gain		Gp	17	17.5		dB
3 dB bandwidth		f _{3dB}		0.5		GHz
Input VSWR	f = 0.1 to 2.5 GHz	VSWR		1.8:1		
Output VSWR	f = 0.1 to 2.5 GHz	VSWR		1.8:1		
Noise figure	f = 900 MHz	F		3.3		dB
Intermodulation distortion	22.5 mV input voltage	IM ₃		50		dB
Output power @1dB gain compression		P _{-1dB}		10		dBm
Device voltage		Vd	2.9	3.6	4.3	V

Dimensions of S858TA3 in mm





96 12240



technical drawings according to DIN specifications



Ozone Depleting Substances Policy Statement

It is the policy of Vishay Semiconductor GmbH to

1. Meet all present and future national and international statutory requirements.

2. Regularly and continuously improve the performance of our products, processes, distribution and operating systems with respect to their impact on the health and safety of our employees and the public, as well as their impact on the environment.

It is particular concern to control or eliminate releases of those substances into the atmosphere which are known as ozone depleting substances (ODSs).

The Montreal Protocol (1987) and its London Amendments (1990) intend to severely restrict the use of ODSs and forbid their use within the next ten years. Various national and international initiatives are pressing for an earlier ban on these substances.

Vishay Semiconductor GmbH has been able to use its policy of continuous improvements to eliminate the use of ODSs listed in the following documents.

- 1. Annex A, B and list of transitional substances of the Montreal Protocol and the London Amendments respectively
- 2. Class I and II ozone depleting substances in the Clean Air Act Amendments of 1990 by the Environmental Protection Agency (EPA) in the USA
- 3. Council Decision 88/540/EEC and 91/690/EEC Annex A, B and C (transitional substances) respectively.

Vishay Semiconductor GmbH can certify that our semiconductors are not manufactured with ozone depleting substances and do not contain such substances.

We reserve the right to make changes to improve technical design and may do so without further notice. Parameters can vary in different applications. All operating parameters must be validated for each customer application by the customer. Should the buyer use Vishay-Telefunken products for any unintended or unauthorized application, the buyer shall indemnify Vishay-Telefunken against all claims, costs, damages, and expenses, arising out of, directly or indirectly, any claim of personal damage, injury or death associated with such unintended or unauthorized use.

> Vishay Semiconductor GmbH, P.O.B. 3535, D-74025 Heilbronn, Germany Telephone: 49 (0)7131 67 2831, Fax number: 49 (0)7131 67 2423